

☆TDK Multilayer Ceramic Chip Capacitors

Page 1 of 2

Creation Date: August 11, 2014

C1608X7R2A222K080AA (TDK item description : C1608X7R2A222KT****)

Applications



Commercial Grade



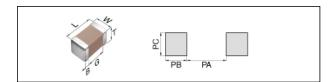
Please refer to Part No. CGA3E2X7R2A222K080AA for automotive use.

Feature

Mid Voltage (100 to 630V)

Series

C1608 [EIA CC0603]











Size		
Length(L)	1.60mm +/-0.10mm	
Width(W)	0.80mm +/-0.10mm	
Thickness(T)	0.80mm +/-0.10mm	
Terminal Width(B)	0.20mm Min.	
Terminal Spacing(G)	0.30mm Min.	
Recommended Land Pattern(PA)	0.70 to 1.00mm (Flow Soldering) br />0.60 to 0.80mm (I	Reflow Soldering)
Recommended Land Pattern(PB)	0.80 to 1.00mm (Flow Soldering) br />0.60 to 0.80mm (I	Reflow Soldering)
Recommended Land Pattern(PC)	0.60 to 0.80mm (Flow Soldering) br />0.60 to 0.80mm (I	Reflow Soldering)
Recommended Slit Pattern(SD)		

Electrical Characteristics		
Capacitance	2.2nF +/-10%	
Rated Voltage	100Vdc	
Temperature Characteristic	X7R(+/-15%)	
Dissipation Factor	3% Max.	
Insulation Resistance	10000MΩ Min.	

Other	
Soldering Method	Reflow, Flow
AEC Q200	No
Packing	Punched (Paper)Taping [180mm Reel]
Package Quantity	4000Pcs Min.

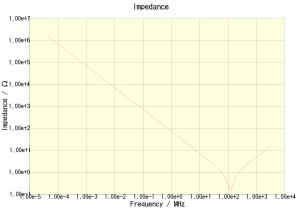
[•]This PDF document was created based on the data listed on the TDK Corporation website.

[•]All specifications are subject to change without notice.

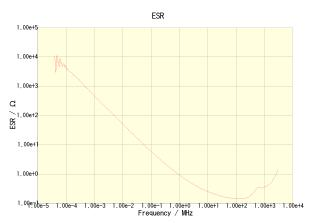
Creation Date: August 11, 2014

C1608X7R2A222K080AA

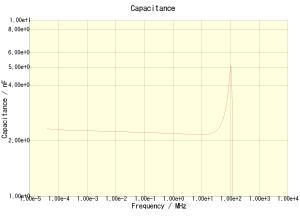
Characteristic Graphs (This is reference data, and does not guarantee the product's characteristics.)







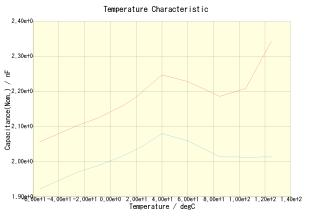
C1608X7R2A222K080AA



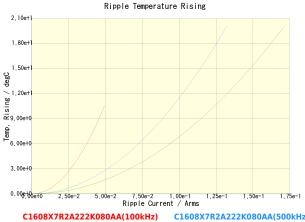
C1608X7R2A222K080AA







C1608X7R2A222K080AA(DC Bias = 0V)1608X7R2A222K080AA(DC Bias = 50V)



C1608X7R2A222K080AA(500kHz)

C1608X7R2A222K080AA(1MHz)

[•]This PDF document was created based on the data listed on the TDK Corporation website.

[•]All specifications are subject to change without notice.