Multilayer Ceramic Chip Capacitors

C3216X7R2A104K160AA (TDK item description : C3216X7R2A104KT****)

Applications		Commercial Grade
	Δ	Please refer to Part No. CGA5L2X7R2A104K160AA for automotive use.
Feature	Mid	Mid Voltage (100 to 630V)
Series	C3216 [EIA CC1206]	



Size		
Length(L)	3.20mm +/-0.20mm	
Width(W)	1.60mm +/-0.20mm	
Thickness(T)	1.60mm +/-0.20mm	
Terminal Width(B)	0.20mm Min.	
Terminal Spacing(G)	1.00mm Min.	
Recommended Land Pattern(PA)	2.10 to 2.50mm (Flow Soldering) 2.00 to 2.40mm (I	Reflow Soldering)
Recommended Land Pattern(PB)	1.10 to 1.30mm (Flow Soldering) 1.00 to 1.20mm (I	Reflow Soldering)
Recommended Land Pattern(PC)	1.00 to 1.30mm (Flow Soldering) 1.10 to 1.60mm (I	Reflow Soldering)
Recommended Slit Pattern(SD)		

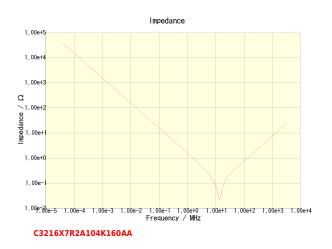
Electrical Characteristics				
Capacitance	100nF +/-10%			
Rated Voltage	100Vdc			
Temperature Characteristic	X7R(+/-15%)			
Dissipation Factor	3% Max.			
Insulation Resistance	5000MΩ Min.			

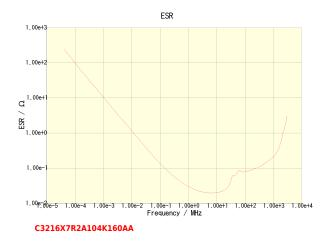
Other				
Soldering Method	Reflow, Flow			
AEC Q200	No			
Packing	Blister (Plastic)Taping [180mm Reel]			
Package Quantity	2000Pcs Min.			

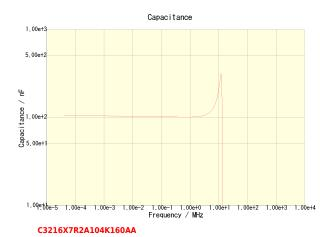
•This PDF document was created based on the data listed on the TDK Corporation website. •All specifications are subject to change without notice.


C3216X7R2A104K160AA

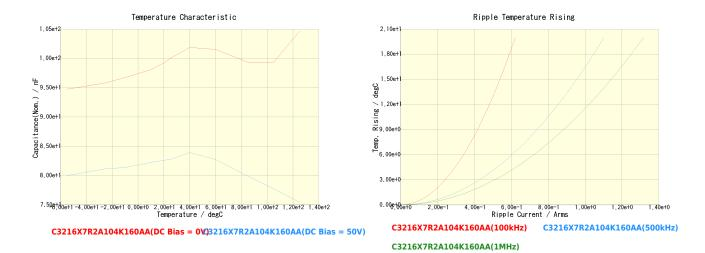
Characteristic Graphs (This is reference data, and does not guarantee the product's characteristics.)











This PDF document was created based on the data listed on the TDK Corporation website.All specifications are subject to change without notice.